


### **Overview of the 2020 Asia-Pacific Statistics Week**

Plenary Session 1: Opening

### A decade of action for the 2030 Agenda: Statistics that leave no one and nowhere behind

Presenter: Rikke Munk Hansen UNESCAP, Statistics Division





### https://www.unescap.org/events/asia-pacificstatistics-week-2020

About Asia-Pacific Statistics Week	Asia Pacific Week at a glance	Programme	Abstracts, papers & presentations
Register here	Reminders before joining session (requirements and protocols)	Photos	Summary feedback







Virtual Event 15-18 June 2020 2020 Asia-Pacific

Statistics Week

Leaving no one and nowhere behind

Time	Session/Action Area			
Monday, 15 June 2020				
10:00 - 11:30	PS1. Plenary session: A decade of action for the 2030 Agenda: Statistics that leave no one and nowhere behind			
11:30 - 13:00	Session break			
13:00 - 14:30	SA1. How can we empower a statistical system to be responsive to users' needs?			
13:00 - 14:30	SB1. How can quality be instilled in official statistics?			
13:00 - 14:30	SC1. Approaches to integrated analysis: use of sound methodologies			
Tuesday, 16 June 2020				
10:00 - 11:30	SA2. Innovations in meeting the demand for development data			
10:00 - 11:30	SD1. Six modernization approaches for your statistical business			
10:00 - 11:30	SE1. Skills for the 21st Century			
11:30 - 13:00	Session break			
13:00 - 14:30	SB2. Increasing trust in Official Statistics via transparency on results of quality assessments			
13:00 - 14:30	SC2. Which way now on the journey towards integrated statistics (1)? Learning from analyses in Pakistan, Indonesia, and			
	perspectives from International Organisations			
13:00 - 14:30	SD2. Modernisation is a must – six reasons why			
Wednesday, 17 June 202	20			
10:00 - 11:30	SA3. Engaging users and data beneficiaries for impact and action by governments and partners			
10:00 - 11:30	SB3. Novel approaches to assuring quality and instilling trust in official statistics			
10:00 - 11:30	SC3. Which way now on the journey towards integrated statistics (2)? Learning from analyses in Nepal, Indonesia, Korea,			
	and Malaysia			
11:30 - 13:00	Session break			
13:00 - 14:30	SC4. Integrated analysis for the 2030 Agenda			
13:00 - 14:30	SC5. It's worth investing in integrated statistics for integrated analysis			
13:00 - 14:30	SD3. Changing what we do: how national statistical systems are transforming statistical business for the better			
Thursday, 18 June 2020				
10:00 - 12:00	PS2. Official Statistics for the 21st century: opportunities under the new normal			









Leaving no one and nowhere behind



**Sessions SA1 , SA2, SA3** Monday-Wednesday

# Engaging users and investing in statistics

SA1. How can we empower a statistical system to be responsive to users' needs?

SA2. Innovations in meeting the demand for development data

SA3. Engaging users and data beneficiaries for impact and action by governments and partners





Leaving no one and nowhere behind



#### Virtual Session

#### ASSURING QUALITY AND INSTILLING TRUST IN STATISTICS

15-18 June 2020 | 10:00-11:30, 13:00-14:30

apstatsweek2020



Sessions SB1, SB2, SB3 Monday-Wednesday

# Assuring quality and instilling trust in statistics

*SB1. How can quality be instilled in official statistics?* 

SB2. Increasing trust in Official Statistics via transparency on results of quality assessments

SB3. Novel approaches to assuring quality and instilling trust in official statistics







Sessions SC1, SC2, SC3, SC4, & SC5 Monday-Wednesday

### Integrated statistics for integrated analysis

*SC1. Approaches to integrated analysis: use of sound methodologies* 

SC2. Which way now on the journey towards integrated statistics (1)?

SC3. Which way now on the journey towards integrated statistics (2)?

SC4. Integrated analysis for the 2030 Agenda

*SC5. It's worth investing in integrated statistics for integrated analysis* 



Leaving no one and nowhere behind



Sessions SD1, SD2, & SD3 Monday-Wednesday

### Modernizing statistical business process

SD1. Six modernization approaches for your statistical business

SD2. Modernisation is a must – six reasons why

SD3. Changing what we do: how national statistical systems are transforming statistical business for the better





Leaving no one and nowhere behind



**Session SE1** Wednesday

# Having the requisite skillsets







Leaving no one and nowhere behind



**PS2. Closing plenary** Thursday, 10:00-12:00

Official Statistics for the 21<sup>st</sup> century: opportunities under the new normal

- Reflections from the week
- Keynote by Mr. John Pullinger, President of IAOS and former UK National Statistician

DECADE

CTION



ESC/





Leaving no one and nowhere behind

Asia-Pacific Statistics Week at A Glance				
Session/Action Area	Flyer	Session papers	Link to Join the session	
1ay, 15 June 2020				
PS1. Plenary session: A decade of action for the 2030 Agenda: Statistics that leave no one and nowhere behind	Flyer	-	YouTube Live	
)- Session break				
SA1. How can we empower a statistical system to be responsive to users' needs?	Flyer	SA1 papers	Join Teams	
SB1. How can quality be instilled in official statistics?	Flyer	SB1 papers	Join Teams	
SC1. Approaches to integrated analysis: use of sound methodologies	Flyer	SC1 papers	Join Teams	
lay, 16 June 2020				
SA2. Innovations in meeting the demand for development data	Flyer	SA2 papers	Join Teams	
SD1. Six modernization approaches for your statistical business	Flyer	SD1 papers	Join Teams	
SE1. Skills for the 21st Century	Flyer	SE1 papers	Join Teams	
Session break				
SB2. Increasing trust in Official Statistics via transparency on results of quality assessments	Flyer	SB2 papers	Join Teams	
SC2. Which way now on the journey towards integrated statistics (1)? Learning from analyses in Pakistan, Indonesia, and perspectives from International Organisations	Flyer	SC2 papers	Join Teams	
	Session/Action Area day, 15 June 2020 PS1. Plenary session: A decade of action for the 2030 Agenda: Statistics that leave no one and nowhere behind Session break SA1. How can we empower a statistical system to be responsive to users' needs? SB1. How can quality be instilled in official statistics? SC1. Approaches to integrated analysis: use of sound methodologies day, 16 June 2020 SA2. Innovations in meeting the demand for development data SD1. Six modernization approaches for your statistical business SE1. Skills for the 21st Century Session break SB2. Increasing trust in Official Statistics via transparency on results of quality assessments SC2. Which way now on the journey towards integrated statistics (1)? Learning from analyses in Pakistan, Indonesia, and perspectives from	Session/Action AreaFlyerday, 15 June 2020P51. Plenary session: A decade of action for the 2030 Agenda: Statistics that leave no one and nowhere behindFlyerSession breakSession breakSA1. How can we empower a statistical system to be responsive to users' needs?FlyerSB1. How can quality be instilled in official statistics?FlyerSC1. Approaches to integrated analysis: use of sound methodologiesFlyerday, 16 June 2020SA2. Innovations in meeting the demand for development dataFlyerSD1. Six modernization approaches for your statistical businessFlyerSE1. Skills for the 21st CenturyFlyerSE2. Increasing trust in Official Statistics via transparency on results of quality assessmentsFlyerSC2. Which way now on the journey towards integrated statistics (1)? Learning from analyses in Pakistan, Indonesia, and perspectives fromFlyer	Session/Action AreaFlyerSession papersday, 15 June 2020PS1. Plenary session: A decade of action for the 2030 Agenda: Statistics that leave no one and nowhere behindFlyer-Session breakSS1. How can we empower a statistical system to be responsive to users' needs?FlyerSA1 papersSB1. How can quality be instilled in official statistics?FlyerSB1 papersSC1. Approaches to integrated analysis: use of sound methodologiesFlyerSC1 papersSA2. Innovations in meeting the demand for development dataFlyerSD1 papersSD1. Six modernization approaches for your statistical businessFlyerSD1 papersSE1. Skills for the 21st CenturyFlyerSE1 papersSB2. Increasing trust in Official Statistics via transparency on results of quality assessmentsFlyerSB2 papersSC2. Which way now on the journey towards integrated statistics (1)? Learning from analyses in Pakistan, Indonesia, and perspectives fromFlyerSC2 papers	

# How can you join the sessions?

	_				
13:00- 14:30	SD2. Modernisation is a must – six reasons why		SD2 papers	Join Teams	
Wedr	Wednesday, 17 June 2020				
10:00- 11:30	SA3. Engaging users and data beneficiaries for impact and action by governments and partners	Flyer	SA3 papers	Join Teams	
10:00- 11:30	SB3. Novel approaches to assuring quality and instilling trust in official statistics	Flyer	SB3 papers	Join Teams	
10:00- 11:30	SC3. Which way now on the journey towards integrated statistics (2)? Learning from analyses in Nepal, Indonesia, Korea, and Malaysia	Flyer	SC3 papers	Join Teams	
11:30- 13:00	Session break				
13:00- 14:30	SC4. Integrated analysis for the 2030 Agenda	Flyer	SC4 papers	Join Teams	
13:00- 14:30	SC5. It's worth investing in integrated statistics for integrated analysis	Flyer	SC5 papers	Join Teams	
13:00- 14:30	SD3. Changing what we do: how national statistical systems are transforming statistical business for the better	Flyer	SD3 papers	Join Teams	
Thursday, 18 June 2020					
10:00- 12:00	PS2. Official Statistics for the 21st century: opportunities under the new normal	-	-	YouTube Live	







Leaving no one and nowhere behind



#apstatsweek2020

### Virtual Meeting Technical Guidance

The Asia-Pacific tatistics Week will be onducted virtually on Aicrosoft Teams, here re some essential tips for joining the event

Download Microsoft Teams

Connect and collaborate with anyone from anywhere on Teams.

Download for mobile

Download for desktop

 To enjoy the full meeting functionality, you may wish to install the Microsoft Team.

Prior to the meeting

- It is recommended to use a headset for better voice over microphone and hearing the voices of others while not disturbing those outside the meeting.
- Please remove distractions from the area where meeting attendance will be, if possible.
- Log into the session 10 minutes early before the start time to test your connection.
- Please be conscious of your environment if you are sharing your video. Are you in shadow or bright sunlight? Is your background very distracting?








Virtual Event 15-18 June 2020 2020 Asia-Pacific

Statistics Week

Leaving no one and nowhere behind

#### Joining the meeting

- Go to the meeting invite and select Join Microsoft Teams Meeting.
- That will open a web page, where you will see choices: Download the Windows app and Continue on this browser. If you join on the web, you can use either Microsoft Edge or Google Chrome. Your browser may ask if it is okay for Teams to use your mic and camera. Be sure to allow it so you'll be seen and heard in your meeting. If you already have the app installed, you may choose Open your Teams app.
- Enter your name (if you join on the web) and choose your audio and video settings. If the meeting room (or another device that's connected to the meeting) is nearby, choose Audio off to avoid disrupting. Select Phone audio if you want to listen to the meeting on your mobile phone.
- When you are ready, hit Join now.
- This will bring you into the meeting lobby. We will then admit you to the meeting.



	Download the Windows app the the datition up for the test expression.
How do you want to join your Teams meeting?	Continue on this browser No dearbad or trachater required
	Gpen your Teams app demany name bit das rights to your marking

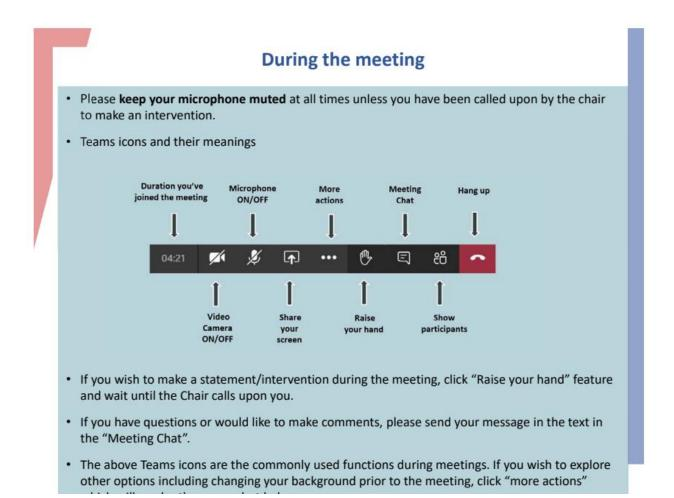








Leaving no one and nowhere behind



















DECADE OF >>> Action